



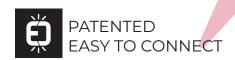


Electric Attachable Handcycle for Wheelchairs

- ▶ Patented universal conical hook & clamps (EASY TO CONNECT)
- ▶ Multifunction New 3D Color LCD Display with integrated USB port
- ▶ Integrated control unit in the battery holder
- ► Comfort & Maximum Grip Drive
- ► Tetra Start&Stop handlebar (Optional on request)
- ▶ 5 speed levels
- ▶ Mudguard
- ▶ Reverse
- ► LED Headlight
- ► Easy maneuverability
- ► Adjustable parameters
- ► Hook for luggage
- ► Central Attachment (Optional on request) / Lateral Attachment
- ► Foldr Handlebar (Optional on request)
- ► Security pack

(IB + CC + RBS + ECO mode programmable)





Maximum speed

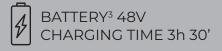
20 Km/h

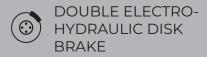
UNI EN 12184/2022













- 1: Weight refers to device excluding battery, arms and accessories.
- 2: Autonomy refers to middle speed of 6 Km/h on a flat route, with user weight of 70 Kg.
- 3: Slopes up to 16%



Patents N.: 102018000010144; PCT/IB2021/050397; EP21183365; 102021000003680; Registered Design N.: 402020000002686

